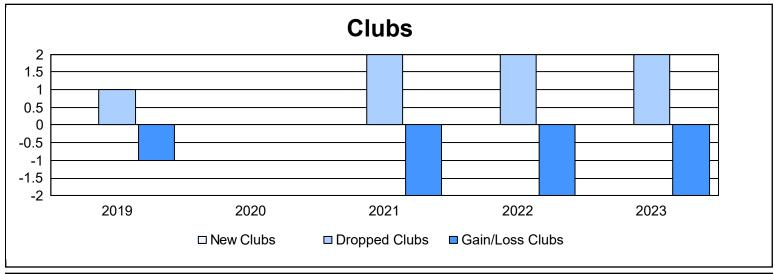
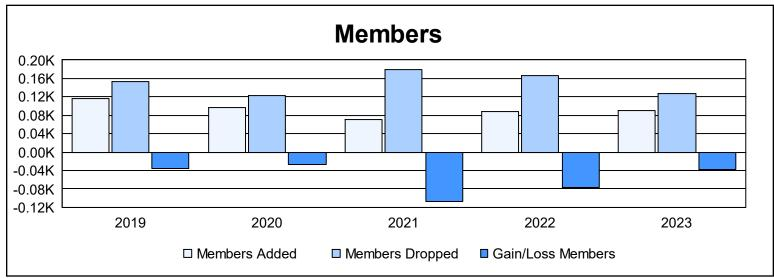
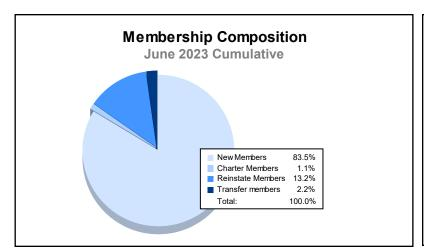
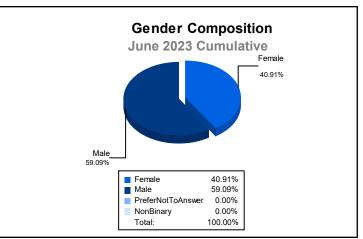
District 20 O As of June 2023 Cumulative

Year	New Clubs	Dropped Clubs	Gain/ Loss Clubs	New Members	Charter Members	Reinstate Members	Transfer Members	Total Member Added	Total Members Dropped	Gain/ Loss Members
2018-2019	0	1	-1	101	4	9	3	117	153	-36
2019-2020	0	0	0	78	4	11	3	96	123	-27
2020-2021	0	2	-2	64	0	3	4	71	179	-108
2021-2022	0	2	-2	77	1	10	1	89	167	-78
2022-2023	0	2	-2	76	1	12	2	91	128	-37
Average	0	1	-1	79	2	9	3	93	150	-57









MBR0065 Page 2 of 2 9/8/2023 4:12:00PM